QUILT NORTH

October 2023



A community of quilters in Southern Saratoga County, NY since 1995

SAVE THE DATE

Oct 2 2023 - David Taylor

Pictorial Hand Applique

Oct 3 2023 - David Taylor workshop

Pictorial Hand Applique

Oct 21 2023 - Paula Dunn

Stack 'N Whack: The LeMoyne Star

Oct 30 2023 - Community Sewing

Galway Library - Caddies

Nov 6 2023 - Lisa Calle

Divide and Design

Nov 7 2023 – Lisa Calle Workshop:

Divide and Design

Nov 11 2023 – Patriotic Quilt Sew Day

Adirondack Quilt Shop, So. Glens Falls, NY

Dec 4 2023 – Holiday Dinner

Clifton Park Adult Center

Clifton Commons, Clifton Park NY 12065

Jan 8 2024 – Cristina Arcenegui Bono ZOOM only Trunk Show

Jan 13 2024- Cristina Arcenegui Bono ZOOM only Tea At Five

Feb 5 2024 - Comfort Quilt Day

Clifton Park - Halfmoon Library

Moe Road, Clifton Park NY

Mar 4 2024 - Krista Moser ZOOM only

Diamonds are a Quilters Best Friend

Mar 9 2024 - Krista Moser ZOOM only

Champagne & Pearls

Apr 8 2024 - Linda Warren

Apr 9 2024 - Linda Warren

Apr 27 & 28 2024 – EQF X Diamonds & Daffodils

Fulton-Montgomery Community College

May 6 2024 – David Sirota

May 7 2024 - David Sirota

Sirota No More Tears Paper Piecing

June 3 2024 - Guild Quilt Challenge

Meetings at: Shenendehowa United Methodist

Church, Route 146, Clifton Park NY 12065

Workshops at: CP Elks Lodge

Happy Fall!

I love this time of the year with the cool weather and lots of things to do. We kicked off our new quilting year with a fun September meeting! Ginny Schram shared interesting information about Barn Quilts, and there was much to explore thanks to our committee members.

October looks to be just as interesting with David Taylor speaking and offering a workshop as well as a workshop by our own Paula Dunn later in the month. Check out the details in this newsletter and don't stop with the workshops. Read through all the committees to find out what is new and exciting. Then, make a plan for your fall – take a workshop, quilt something for the guild, start a new quilt for yourself or a gift, or help out your guild!

We still need a few leaders – for the December Holiday Event and for Travel. Please contact me even if you're just thinking about helping out, and maybe I can put you together with someone else who is also thinking about it. Working together is always easier! Contact me at QuiltNorth@gmail.com.

Enjoy the lovely fall weather, and happy quilting!

Deb Wolfert



AMBASSADORS

Are you a new member or guest? Carol Muller or Paula Schwab will give you a tour explaining what happens at each in-person Quilt North meeting.

CORRESPONDING SECRETARY

If you know of any member who needs a card i.e., sickness, family passing or cheering up, please let me know at swotacar@gmail.com or 518-899-2909.

From Quilt North's Bylaws: Section II. E. To encourage charitable activities

Comfort Quilts

Paula Dunn, Deb Kreifels, Charlotte Dugan, Airlee Bagley, Mimi Newnham, Sherri Walczak, Cheryl Scorsone

Wow! you talented guild members turned in 16 beautiful quilts at our first meeting of the guild year!!!

Now I need your help with another Comfort Quilt issue. I NEED someone to take custody of the guild's considerable stash of Comfort Quilt fabric. I just won't have room to store it in my new place. If you have a clean dry place to keep the fabric available for the kit makers and sandwich makers to come to pick up some fabric occasionally, that would be ideal. There are about a dozen large plastic totes! I will still be involved as coordinator, I just need a home for the fabric, even if it is temporary (a few months) until we find a permanent home for it.

PLEASE DO NOT LEAVE COMFORT QUILT ITEMS ON MY FRONT PORCH!!!!! The new homeowners will not know what to do with them. Bring the items to the guild meetings or contact me. Again, thanks to all for your continued great work on Comfort Quilts.

CADDIES

Susan Ahearn & Mimi Newnham

6 caddies were given to Grassroots Givers. Thank you to the many who made caddies and returned them.

A caddy is a simple tote with handles that attach to a wheelchair or walker with Velcro. Pick up a kit at our meeting. The completed caddies are brought to local nursing homes. Cell phone, water bottle and a book are common items found in a caddy. Easy to follow directions will guide you as you spend less than one hour sewing a caddy. This is a great project for a new sewer or the experienced sewer who needs to keep busy for a few minutes. A picture tutorial is on our website: www.guiltnorth.org

Patriotic Quilts

Laura Swensen

SEW ALONG DAY

Saturday November 11th Time: 10:00am – 3:00pm ADIRONDACK QUILTS SHOP, 22 Fifth Street, South Glens Falls, NY 12803

Please sign up for the Sew Along at the October meeting or November meeting. It's going to be a fun day of sewing. It will be held in the new classroom at the Adirondack Quilt shop and they have a design wall we can use! If you are coming, please read your pattern before the sew along. You can do either pattern: Kimberly PDF pattern from gequiltdesigns.com or All My Stars from patsloan.com See supply list at end of this newsletter for more information.

If you can't make it, then can you help by bringing to our October or November meeting, 10" Squares of good quality 100% cotton fabric in any shade of red, white, blue and gold in any prints, solids or plaids? I am counting on you to help! I do hope you can join us for this day.

As always, I am asking for Lap Size quilts (measuring 56" X 60" approximately) using cotton fabrics. You can quilt it yourself or if you bring a top, please add binding and maybe a back. All Patriotic Quilts go to the McKenna Room at the Albany Airport for any Military men and women.

Thanks a bunch for your help. Laura Swensen

On October 2, 2023, our guild will host David Taylor – here is one of his recent works - Isn't it stunning!





Our own Angela Pachal took David's class and won a ribbon at the Vermont Quilt Show with a portrait of her dog!

David Taylor currently lives in Fort Collins, Colorado. His obsession with fabric began at an early age, salvaging tiny scraps from his mother's sewing area trash bin. He started creating on her sewing machine by age 10. After college, he began a 30-plus-year career in graphic design. His first quilt design was in 1999, collaborating on a fundraiser project for Strings Music Festival in Steamboat Springs, CO, with friend Madeleine Vail. Madeleine encouraged him to keep after it. In 2009 he left his job at an advertising agency, started teaching appliqué and quilting, and never looked back. His teaching adventures have taken him around the globe and his quilted artworks hang in numerous private collections.


David Taylor is a two-time recipient of the Master Award for Contemporary Quilting from the International Quilt Association (2006, 2014), the Brother Wall Machine Workmanship Award from the American Quilters Society (Paducah Quilt Week, 2008), and a two-time Best of Show winner at the IQA's Spring Festival in Chicago (2007, 2008).

On **October 3, 2023**, David will teach a workshop on **Pictorial Hand Applique** that will be held at the Elks Lodge, 695 MacElroy Road, Ballston Lake, NY. From 9 AM to 4PM (with a lunch break). Workshop will be \$60.00 for members and \$65.00 for non-members. Kits will be \$30.00, payment at the time of the workshop.

You will have a choice of one of three pictures:

Sweet Pea Hummingbird Chickadee








Workshop registration, click here

LIBRARY


Susan Ahearn & Mimi Newnham

Isn't it fun to hold a quilting book in your hands and browse through it? How about a quilting mystery or one of the Elm Street Quilting books to read curled up in front of the fire? Here is a sampling of some recent donations:


























Suggestions for purchases are always welcome – let us know if you would like something special in our library.

Check out our database on the "Cloud" Use this link:

https://cloud.collectorz.com/192016/books/?viewCollection=all



Guild Quilt Challenge

When: June 3, 2024 FINISHED QUILTS ONLY Theme: Flower Power - Any type and any color you like

Pattern: Any

Style: Traditional, Artistic, Modern - Your choice

Size: Any Color: Any

WORKSHOP October 21, 2023 Paula Dunn Saturday 9:00 am – 3:00 pm Fee: QN Member \$30, Guest \$35

Stack N Whack Workshop: 60° Diamond Magic Clifton Park Elks Lodge

695 MacElroy Road, Ballston Lake NY 12019

Paula Dunn, a Quilt North member, and leader of our Guild's Comfort Quilts, will teach a workshop on the Stack & Whack technique – "60° Diamond Magic". Paula has done a Stack & Whack workshop for the guild in the past. BEWARE - this method is addictive! Supply List will be provided. Workshop registration, click here



MEMBERSHIP

Chair: Laura Sheldon

<u>QNmembership@gmail.com</u>

Mary Hogan, Teri Carroll, Joy Karns, Patricia
Sowle

If you have not already done so, please fill out a Membership form and submit your \$35.00 dues, so that you do not miss out on all Quilt North has to offer members for the 2023-24 guild year.

The 2023-2024 Membership form is found on our website and at the end of this newsletter. All members are asked to PLEASE complete a new form. Click here to fill out the NEW online Membership Form.

OR by PayPal. to complete the form and use PayPal. Click Here

Questions? <u>QNmembership@gmail.com</u> or call Laura at 518-886-1841.

SHOW-N-TELL ZOOM SHOW-N-TELL

Before our meeting ends, you can show your latest quilt project and tell us about it. Take a picture of your project and send it to: *quiltnorth@gmail.com* to show us what you have made. Via zoom in January and March, you will have a chance to tell us about the beautiful quilted project.

FREEBIE TABLE

Meeting in person offers QN members a chance to reduce their stash. A table is available to donate (*freebie*) quilting fabric, notions & quilting books, magazines, or patterns.

At the end of our meeting, it is the <u>donor's</u> <u>responsibility</u> to take back or discard any of their items that remain. Please **DO NOT** leave this fabric on the Comfort Quilt table.

President's Quilt Challenge

Due: December 4,2023

Mini Quilt – Smaller is Better

The challenge is to make something that is no more than 72 inches around its perimeter....so it could be an 18" square or a rectangle such as 16x20" or something round or oblong if it adds up to 72" or less around its outside border.

i.e.: 18"+18"+18"+18" = 72

16"+20"+16"+20" = 72"

10"+12"+10"+12"=44"

10"+33"+10"+33" = 86" too big

For a circle (Diameter = 22") x 3.14 = 69"

This is a great opportunity to try something you have been thinking about or just a little something extra for a table or wall. Have fun and be creative as you take on this Mini Quilt Challenge.

BLOCK OF THE MONTH

Maureen Soris, Donna Logan, Diane Lewinski

A heartfelt thanks to everyone who signed up for the 2023/2024 Block of the Month program at the September meeting. We hope you will enjoy making your blocks as much as we did. Please stop by our table before the meeting or during the break to pick up the directions for the optional letters to spell out the seasons if you are interested. We will also be available to answer any questions you may have.

There are seven BOM packets still available for sale for \$25. You will receive all four seasonal kits at the time of purchase. Don't miss your chance to participate in this fun program.

See you at the meeting! Diane, Donna, and Maureen





A big Thank You to Amelia's Garden Sewing Boutique, located at 340 Delaware Ave, Delmar, for their generous donation of a Gift Certificate for our Name Tag drawing!

Thank You!!

NAME TAGS

Chair: Laura Sheldon QNmembership@gmail.com

We held 2 drawings at the September meeting:

Sarah Karns was the recipient of a \$20 Quilt North gift certificate in a special drawing for those who paid dues by August 31.

Diane Kingston was the lucky winner of a gift certificate to Amelia's Garden in the Name Tag drawing.

Don't forget to wear your sewn Name tag to our guild meetings - you may be the next lucky winner!

Facebook:

Working on your block of the month and want to show it off? There is a pinned post on the Facebook page <u>Click Here</u> with the sample quilt put together by the Block of the Month Committee. Please share your photos in the Block of the Month 2022/23 Album, we would love to see!

Did you take a class this year and want to share your project? Please <u>Click Here</u> to post in the album Workshop Projects on Facebook. Also pinned to the top of the Facebook page. Thank you for sharing your finished or WIP!

Need help to upload your photo? Please email Angela angela.pachal@gmail.com

OPPORTUNITY

Jacqueline Litts

A new quild year and a new OPPORTUNITY for you to win great quilting tools from our Opportunity raffle. Tickets are \$1 each. You must be present to win. Drawing takes place after the break.

2024 EQF BOUTIQUE TABLE

Susan Spadaro

I NEED HELP!!

During the April, 2024, Empire Quilt Festival (EQF) Quilt North will have a Boutique Table. With your help and creativity, we will offer for sale handcrafted items related to quilting/sewing. This fundraiser for Quilt North has always been very successful. Let us all do our part to make it better than ever. It is never too early to start our projects.

As in the past, QN will accept donations of <u>clean</u>, <u>new</u> quilting fabric and fat quarters, <u>new</u> and <u>next-to-new</u> quilting/sewing tools and patterns to sell at EQF. Please do <u>not</u> donate your books and magazines for this sale. Place your donations in the plastic bin near the Newsletter display in the fellowship hall.

We are a very talented group of women. Let us put that talent on display at EQF!

Thank you, Susan

SEW N SHARE

October 19th, 2023 6-8 pm Zoom

Sew & Share is a chance for us to informally get together. Some sewing might get done, but we certainly enjoy sharing! In August members shared advice on an applique project, pattern ideas, natural sinus remedies, upcoming trips, and many laughs. Please join us on Thursday, October 14th from 6 - 8 for our next Sew & Share. Since this time is just for Quilt North members, please share the link with only other members. Thank you.

Registration link: <u>Sew + Share</u>

GUILD E-Mail

quiltnorth@gmail.com

Do you have a question about QN Guild and not sure to whom it should be addressed? Do you want to send a congratulatory note to the Guild? Feel the need to complain but want it to get to someone who will act? Send a note to our Guild E-mail: quiltnorth@gmail.com Your message will be sent to the appropriate person(s) in our Guild.

On **November 6, 2023**, at Shenendehowa United Methodist, we will have **Lisa Calle** returning with a lecture on how to design the quilting when finishing a pieced top. Last year, Lisa's feathers class was a big hit and this time, she will be teaching ruler quilt work. Lisa Calle is a long-armer, a Bernina Ambassador and Award-Winning quilter! With her humor and down to earth attitude, she will share with you her personal and professional journey of quilting. Lisa illustrates how she has earned renowned success from her initial piece using a "%" seam allowance, to her latest quilt that won awards at the Houston International Quilt Festival. As you gain insight on Lisa's amazing craft and her 3-step **Divide and Design** method, any hesitation you have regarding the patience or talent for quilting will quickly disappear. So, if you doubt whether you can quilt with pride, Lisa will give you the confidence and knowledge to start.

Divide and Design, Get it Done! Workshop

Do you feel overwhelmed when gazing upon a quilt feeling anxious that something creative and beautiful is beyond your

scope? Have you observed pieces designed by quilters and thought "where do they come up with such originality?"

skill level: intermediate

You are not alone, and the cure for such reluctance is just a class away. With Lisa's 3 step process you will approach the idea of quilting in a completely new way. Over the course of this class, you will divide large areas of your quilt into manageable small

spaces, gaining the and skill needed to produce will make your quilt top sing smiling with pride! You will that anyone can transform quilt into a masterpiece, turn those special quilts into treasured heirlooms. So do

Quilter's Agoraphobia keep you from doing what you love; let provide the freedom needed to bring out the quilter in you!

The Workshop will be on **November7** at the Elks Lodge, Road, Ballston Lake, NY. From 9:30 AM to 4PM (with a lunch



confidence a design that and have you soon discover the everyday and moreover

not let Lisa's class

695 MacElroy break).

Workshop will be \$65.00 for members and \$70.00 for non-members No kit required.

Workshop registration, click here

Community Sewing at the Galway Library

Everyone is welcome!

Make a caddy that can hold items for a walker! Give it to someone you know or give it to our guild for distribution. Bring your sewing machine (2-3 machines will be available for use). All other materials needed are provided. Kits provided by Quilt North.

When – Monday, October 30th 2:30 – 5:30 pm Where – Galway Public Library 2112 East Street, Galway, NY Why – It's always good to help others and it will be fun!





May 6, 2024 Meeting – David Sirota

May 7, 2024 Workshop - David Sirota

David tells us:

"I have been quilting since the late 90's (that's 1990's) after my friend Amy Fitzpatrick taught me the basics of quilting. And I thank "Simply Quilts" for all of the information and instruction that Alex Anderson and her guests provided. It felt like I was going to quilting school, and I tried not to miss a class.

There was one technique that I was immediately drawn to, and that was paper piecing. I thought it was so cool because of the intricate and accurate results you get. The only drawback was that it was really difficult to wrap my brain around, kinda like upside down and backwards. If you've ever tried it, you know what I mean. But once I got it, the results were quite exciting. Except, there were a couple of huge drawbacks...how to orient the next piece of fabric, and removing the paper. Regardless of the kind of paper I used, it still had to be removed at the end, which took as long or longer than the construction of the quilt!

So, I started thinking about how to make paper piecing simpler and faster. And I'm proud to say that in 2004, I figured it out. My "Sirota No More Tears Paper Piecing" © method is easier to understand and takes half the time of the old way of paper piecing."

David Sirota will be presenting a workshop on May 7, 2024, demonstrating his paper piecing technique with the NH Beauty. Sign up link to follow.

QUILT NORTH QUILTY BUSINESS DIRECTORY

Business Name	Phone/ Address	E-mail/Social Media	Owner's Name	Services Available	
Bloom Fabric, Art & Retreat	845-586-6000 724 Main St. Margaretville NY 12455	Bloom@catskill.net Bloomquilts.store bloomquilts724 (Instagram) Bloom: Fabric, Art, and Retreat (Facebook)	Lori and Katie Rosa	Bloom is both a brick-and-mortar store and a webstore. We offer quilt fabric, yarn, craft kits, and notions. We specialize in our beautiful retreat facility. We also offer longarm quilting facilities.	
Copper Moon Quilting	475-325-4608	CoppermoonQuilting@gmail.com	Kasey and Timothey Maikshilo	Edge2 Edge, Semi-Custom, Full Custom, Baby to King Sized Quilts.	
Crayon Box Quilt Studio	518-858-8188	<u>crayonboxquiltstudio.com</u>	Michele Kuhns	Long arm quilting, Pattern design, Custom quilts	
Majken's Mercantile	518-638-8867 518-810-7674 (C)	Majkensellar@gmail.com Facebook - Majken's Mercantile	Majken Sellar	Offering all services related to quilting, Edge-to-Edge designs, custom quilting, binding, layering, and quilts from scratch. Also offering servicing of vintage Singer Featherweight sewing machines. Visit my business page on Facebook, Majken's Mercantile.	
Laura Swensen - CI Sue Pelland Designs	518-664-4849	laurasw@nycap.rr.com	Laura Swensen	Certified instructer for Sue Pelland Designs. Techniques utilize rotary cut applique using Misty Fuse and Sue Pelland tools.	
A Winding Thread Quilting	518-884-9923	Awindingthread@gmail.com Facebook - A Winding Thread Quilting	Barbara Wolfe	Edge to edge (allover) quilting, custom quilting, memory quilts, t-shirt quilts, and binding (a separate service). See on Facebook - A Winding Thread Quilting	

Special Events – December 4, 2023

Quilt North Holiday Potluck Dinner

Room has been reserved at the Clifton Park Adult Center

Set-up and take-down is handled by the Clifton Park Adult Center

Games will be hosted by Jacqueline Litts

Early Birds set the tables with tablecloths & center pieces; put out plates and plastic on buffet tables

All members help clean up

 $\textbf{Needed}\colon$ A member to bring supplies from SUMC to CP Adult Center on December 4th and return supplies to SUMC

A member to purchase water/coffee/tea if needed and make coffee at CP Adult Center A member to write and submit article to newsletter so we know what to bring

QUILT NORTH BOARD 2023-2024

OFFFICERS

President Deb Wolfert <u>quiltnorth@gmail.com</u>

First Vice President Marie Barker <u>quiltnprogram@gmail.com</u>

Second Vice President Angela Pachal <u>quiltnprogram@gmail.com</u>

Corresponding Secretary Carol Swota quiltnorth@gmail.com

Recording Secretary Pat Sowle <u>quiltnorth@gmail.com</u>

Treasurer Eileen Donovan qntreasurer@gmail.com

<u>COMMITTEES/ACTIVITIES</u> unless noted all email addresses are: <u>quiltnorth@gmail.com</u>

Block of the Month Maureen Soris, Diane Lewinski, Donna Logan

Comfort Quilts:

Caddies Susan Ahearn, Mimi Newnham

Patriotic Laura Swensen

Quilts Paula Dunn, Deb Kreifels, Charlotte Dugan, Arilee Bagley,

Mimi Newnham, Cheryl Scorsone, Sherri Walczak

Communications:

Board e-mail Sue Schoch
Guild e-mail Susan Spadaro
Newsletter Susan Spadaro
Social Media Angela Pachal
Web Page Susan Spadaro

Zoom Rita Floess, Jo Thomas

Empire Quilt Fest (EQF) Ann Pastore, Joy Karns, Angela Pachal, Karen Frankel

EQF Boutique Susan Spadaro – *Volunteers Needed*

Events:

Ambassadors Carol Muller, Paula Schwab

Quilters' Market No Quilt Market in 2024 as there will be EQF

Special Events Volunteers Needed

Library Susan Ahearn, Mimi Newnham

Membership Laura Sheldon <u>qnmembership@gmail.com</u>

Teri Carroll, Mary Hogan, Joy Karns, Pat Sowle

Opportunity Jacqueline Litts

Programs Marie Barker <u>quiltnprogram@gmail.com</u>

Angel Pachal

Site Set-up/Take-Down Shron Charbonneau, Laura Monthie, Andrea Veldman, Linda Gebhardt, Jan Bemis

Travel Volunteers Needed

SUPPLY LIST - PATRIOTIC SEW ALONG 11/11/23

10" SQUARES - You can cut fabric from yardage or use a Layer Cake -20, 30, 40 or more; Layer Cake has 42 - 10" squares. RED, WHITE, BLUE, AND GOLD colors of all shades.

<u>GEQUILTDESIGN.com</u> for your "KIMBERLY" PDF pattern for \$10 (optional) but very helpful. KIMBERLY pattern is also in Stripology 3 book.

<u>PATSLOAN.com</u> for your "OH MY STARS" free pattern, look for Fun Pages Free Patterns on her home page, then scroll down to find the pattern and print. If you want to add to make a Queen or King size there is a \$5 fee for added directions. For the stars you will need yardage, check pattern. You will use 5" squares or cut the 10" squares and get four 5" squares.

SEWING MACHINE in good working order.

RULERS – 6 ½ x 12 ½ - a Square Ruler at lease 12-12 ½, 6 ½ x 24 1/2 or Stripology Squared Ruler or the XL Stripology Ruler or the Squared Stripology Ruler, (Stripology rulers are optional but very helpful), a GE Design product.

Mat, Rotary Cutter with new blade, thread, and general sewing supplies. A Frixion pen or a marking pen or pencil will be very helpful. Small **iron** with ironing mat. Extension cord BRING YOUR LUNCH!



Kimberly Pattern



Quilting Through History...

Quilts and the Stories They Tell

Schoharie County

FALL HARVEST FAIR

145 Fort Road Schoharie, NY 12157 **Time: 10 am to 5 pm** (518)295-7192 at the Old Stone Fort Saturday, October 14, 2023

In addition to the numerous activities organized by the Old Stone Fort...

Come Enjoy quilting focused events...

- · Quilt exhibits displayed throughout the complex
- Quilt lectures:
 - 11 am 12 pm Crazy Quilts, Then and Now Speaker: Betty Fikes Pillsbury
 - 12 pm 1 pm The Underground Railroad What I Didn't Know! Speakers: Sharon Aernecke Aitchison and Ernestine Zaba
 - I pm 2pm Barn Quilts: Folk Art to Modern Obsession Speaker: Ginny Schaum
 - 2 pm 3 pm It's Not Your Grandmother's Quilt Anymore Speaker: Kathy Livingston
- Machine quilting, hand quilting and big-stitch demos
- Ouilt raffles
- · Sewing and fabric craft vendors
- · Quilt activities for children in the "School House"

Visit: www.theoldstonefort.org or Facebook to view a detailed list of events
Event by Old Stone Fort Museum & Schoharie County Historical Society
Quilt exhibits sponsored by the Peaceable Day Quilt Guild in conjunction with the Schoharie Valley Piecemakers Quilt Guild
All events are free. Donations gladly appreciated

Quilter's Estate Sale

When: Oct 21 and 22 Time: 10am-2pm

Where: 35 Skaarland Drive, Burnt Hills, NY 12027

Bernina 1130 sewing machine

Bernina 530 Anniversary edition sewing machine signed by the

owner of Bernina

Horn Quilter's Dream large machine table


Horn drawer cabinet

Lots of quilter's cotton fabrics, notions, and tools











Two-Sided Quilts by Connie Harris Farrington

Many of these 18 whimsical quilts created over the last 30 years focus on women of all classes and time periods – their hopes, their accomplishments, and their complaints. Sometimes humorous, sometimes serious, Connie provides the viewer with a thought-provoking array of colorful words and images using fabric, thread, and ink.

Connie Harris Farrington has been quilting for more than 50 years. Her colorful and innovative approach has won her more than 100 awards and prizes in national and international competitions, and her creations have been published in a number of magazines.

Connie is retired from DuPont Medical Instruments, is a graduate of Green Mountain College, Syracuse University, and Yale Divinity School. She lives in Queensbury, NY, where she has published several genealogies and tends a large organic vegetable garden.



Pop-Up Exhibition - November 16-18, 2023

Reception - Thursday, November 16, 5-8 pm Informal Gallery Talks - 10 am & 2 pm each day



Crandall Public Library, 251 Glen Street, Glens Falls, NY 12801 www.crandalllibrary.org • 518-792-6508

Two-Sided Quilts is produced by the Folklife Center at Crandall Public Library, celebrating its 30th anniversary, known for its innovative programs, gallery exhibitions, and research special collections, showcasing the rich history and cultural heritage of the upper Hudson valley and southern Adirondacks of upstate New York. Its programs are funded in part by the New York State Council on the Arts, supported by the Governor's office and the NYS Legislature.

7/1/2023 - 6/30/2024

QUILT NORTH MEMBER REGISTRATION

Yearly Dues: \$35 (18 and under \$15)

We would like a new membership form filled out each year. (Member information will be shared, only as needed, to the Quilt North Board & Committees)

PAYING ONLINE – You can complete your membership form online also.

FIRST Click here to fill out the NEW online Membership Form. Your membership card will be emailed to you.

THEN Click here to pay your dues using PayPal. (A \$1.50 convenience fee will be charged when paying online.)

PAYING BY MAIL:

Complete this form and send it, along with a check for \$35 made out to Quilt North, and a **self-addressed stamped envelope**, to the following address: Quilt North, c/o Laura Sheldon, 22 Galleon Drive, Malta 12020. Your membership card will then be mailed to you. Those who do not include a SASE can pick up their membership cards at the membership table in the fall or check below to have your card emailed to you.

**************************************					Renewal	
LAST NAME			FIRST	NAME		
STREET/APT#						_
CITY		STATE_		_ZIP		PHONE #
	E-MAIL					
Emergency Contact:						
NAME			PHONE	#		
Membership card:	nave enclosed a SA	SE to have r	my card sen	t		
I will pick up card at m	nembership table	OR	l wou	ıld prefer card	emailed to me	
PLEASE CONSIDER H committee. Check your		D! We are al	ways in need	of help, whether	er as a future Offic	cer or to help on a
Officers:						
PresidentVi	ce PresidentR	ecording Sec	retary	Treasurer	_Corresponding	Secretary
Committees:						
Programs	Comfort Quilts	Quilt S	Show _	Block of the	e Month	Library
Opportunity	Special Events	Quilt I	Market	Set up/Tak	e down	Travel
Website	Newslatter	Memb	orchin	Social Med	ia (FaceBook)	